

FIRST® LEGO® League Challenge Field Setup Guide

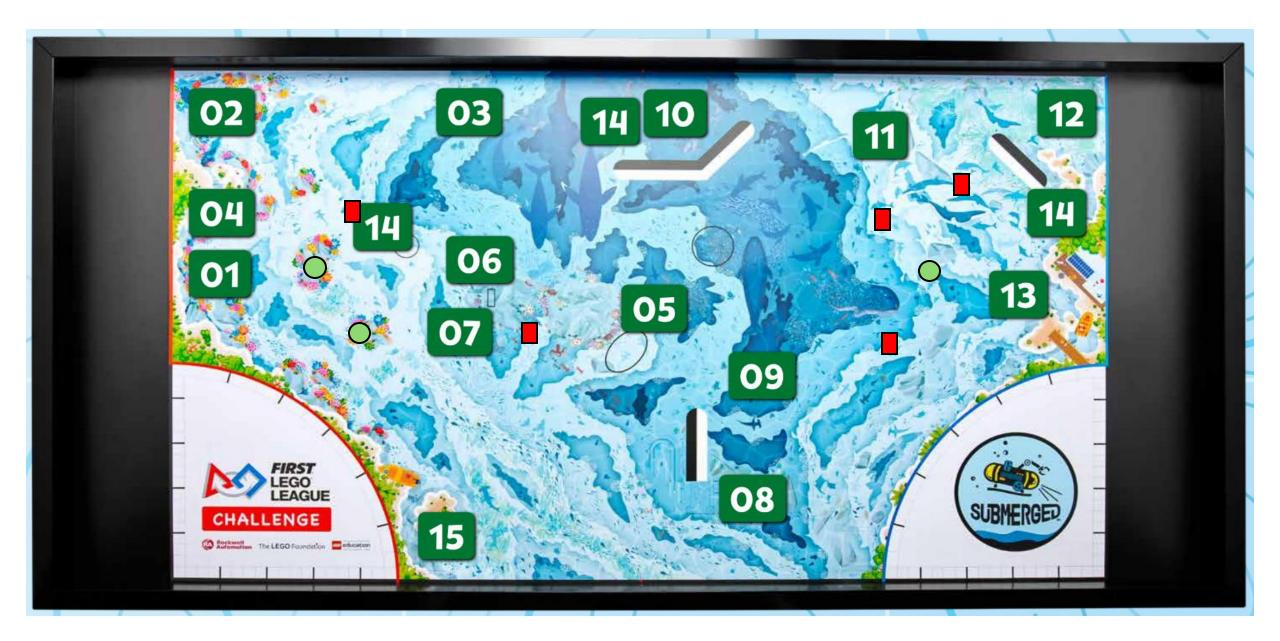
This document is a reference guide for mission model starting positions, intended for event-use only. For table and mat setup, refer to the SUBMERGEDSM Field Setup video. For mission outcomes and scores, refer to the Robot Game Rulebook and Robot Game Missions video.


IMPORTANT: All models should be aligned to the mat wireframe.

Red arrows in this guide note important features to check when setting up or resetting a mission model before a match.


Mission Model Placement

Reef Segment
Krill























































Research Vessel







Printing Instructions:

For readability and paper conservation, we recommend printing this guide with multiple pages per sheet. Printing full-pages is also available if you prefer larger, more detailed images.

To print PDF with multiple pages per sheet:

- 1. Go to **Menu** > **Print**.
- 2. Under Settings, select Multiple and select 4 pages per sheet (Landscape Orientation) or 6 pages per sheet (Portrait Orientation).
- 3. Adjust any additional settings as needed and click **Print**.

Printing in full-color is recommended.